Stomatologija, Baltic Dental and Maxillofacial Journal, 7:84-9, 2005

Testing of the questionnaire on dental care satisfaction in a sample of adult patients visiting dental clinics at Faculty of Odontology, Kaunas University of Medicine. A Pilot study

Žana Sakalauskienė, Vita Mačiulskienė, Alina Šertvytytė

SUMMARY

A pilot study was conducted with the aim to test and develop a questionnaire which covers dental patients attendance, satisfaction with dental care, oral health self-evaluation, attitudes and knowledge about oral health, before applying it to a broad population. A total of 53 adult subjects (mean age 40.1) visiting Kaunas University of Medicine dental clinics, filled in the questionnaire presented by the researchers. Statement choices to define dental care satisfaction were selected from previously used instruments for similar studies in other countries. Results: major difficulties in answering questions were related to using the Likert scale response alternatives. All statements concerning dental care satisfaction with the mean Likert score value below 2.0 were decided to be indicative for the importance of characteristics. According to factor analysis and distribution of the mean scores of dental care satisfaction characteristics it was decided to include no more than 8 questions in each dimension to the final version of questionnaire. In case of equal loadings of several statements in the factor analysis, the statement with lower mean score was used. Conclusions: the use of professional terminology in questionnaire survey should be tested before applying to a broad population. The final instrument for measuring dental care satisfaction should be formed on the basis of statistical evaluation of relative importance and comparative load of different questions/statements to be included in the questionnaire.

Key words: questionnaire design, dental care satisfaction, oral health behaviour.

INTRODUCTION

The quality of health service as well as treatment needs are usually assessed by commonly accepted clinical indices. However, such a normatively appraised need does not always correspond to patients' expectations (1; 11; 16; 17). Traditional assumption that patients share their doctors' values is very much questionable today (21). During past two decades many studies evaluated satisfaction of various patient groups with dental care, trying to assess factors that motivate patients to seek for dental treatment. In questionnaire studies dental care has been evaluated in various dimensions, such as technical competence of the dentist, his/her personality and organisation of the surgery, interpersonal aspects of care, accessibility/convenience, treatment-related pain and fear

and general satisfaction (1; 4; 5; 6; 9; 10; 12; 19; 13; 14; 15: 18).

Lithuania, just as many other developing countries undergoes the process of reorganisation of health care system. Because of the limited governmental financial support dentistry in Lithuania tends to private sphere. Therefore, it is important to stimulate patients' motivation to take actions by themselves when seeking qualitative dental treatment. Dental care satisfaction studies mentioned above were carried out in the countries that significantly differ by social, cultural and economical aspects in comparison with Lithuania's situation. Nearly no studies of dental care satisfaction have been performed in Lithuania, neither there were any studies to identify factors that can be used to predict dental health behaviour, treatment motivation, decision making in relation to provide complete dental treatment and to follow dentist's recommendations after the treatment. The oral health status as well as oral health behaviour and attitudes of Lithuanian adult population are rather poor (2; 3; 20; 22). Assessment of dental care satisfaction, patient's expectations as well as their behaviour could be a helpful tool in creating a motivation model for the Lithuanian population that would stimulate individuals to seek for

Žana Sakalauskienė¹ - D.D.S., assist. prof. Vita Mačiulskienė¹ - D.D.S., PhD, assoc. prof. Alina Šertvytytė² - D.D.S., postgraduate student.

Address correspondence to Žana Sakalauskienė, Clinic of Dental and Oral Diseases, Kaunas University of Medicine, Eiveniu 2, Kaunas

E-mail: zsakalauskiene@pasaka.lt

¹Clinic of Dental and Oral Diseases, Faculty of Odontology, Kaunas University of Medicine, Lithuania ²Clinic of Maxillofacial Surgery, Faculty of Odontology, Kaunas

University of Medicine, Lithuania

Ž. Sakalauskienė et al. SCIENTIFIC ARTICLES

Table 1. Background information about study population

	n = 53	%
Gender	Mail Female	38 62
Marital status	Married or living together Single	77 23
Education	University Vocational school Secondary school	40 34 26
Household monthly income per person*	Below average Average Higher than average	32 42 26

^{*} Household monthly income per person was defined as follows: below average – less than 500 litas per month; average – 500–1000 litas per month; higher than average – more than 1000 litas per month.

regular and qualitative dental care.

A pilot study was conducted with the aim to test and develop a questionnaire which covers patients' attendance, their satisfaction with dental care, oral health self-evaluation as well as attitudes and knowledge about oral health, before applying it to a broad population.

Objectives of this study were:

- 1. To evaluate construction defects of the questionnaire for its' final revision.
- 2. To develop an instrument for evaluation of dental care satisfaction by identifying the most important state-

ments used by respondents in three dimensions:

- Professional competence of a dentist
- Personality of a dentist
- Organization of dental surgery (availability, access, equipment, fees).

MATERIALAND METHODS

A pilot questionnaire survey was carried out at Kaunas University of Medicine, Faculty of Odontology in February - March 2004. The target group was defined as 35 – 44 year-old patients, who visited University dental clinics and received various dental treatments from dental students. A total of 33 individuals visiting dental clinics during the study period were asked to fill and return the questionnaires immediately, or soon after the visit. Other 35 individuals of the same age range, who had been treated not earlier than three years ago at the Clinic of Prosthodontics, were selected from the clinic files. Every one of them was sent the same questionnaire with a postage-paid return envelope and short cover page with the request to send back the filled questionnaire in one week. In addition, these individuals were contacted by phone and asked to fill in the questionnaire. The response rate for post-returned questionnaires was 54% (19 subjects). The total final sample of 53 subjects was used for evaluation of the results. Mean age of the respondents was 40.11 years (SD=3.36). Description of the study sample is presented in the Table 1.

Table 2. Description of questionnaire response results

tuble 21 Description of questionnaire response results			
Description of questions/statements and possible answer alternatives	Assessment of invalid response cases		
Questions related to the dental visit at University clinic Visit type (new visit; continuing treatment) Visit content (8 alternative treatment procedures) Reason of the visit (6 alternatives – one answer requested) Time of the previous dental before visiting University clinics (4 alternatives)	3 cases: misinterpretation of the question (reason for the visit): several answers instead of one.		
Satisfaction with the most recent dental visit Response alternatives according to Likert scale	13 cases: misinterpretation of answer alternatives in Likert scale		
Previous dental visiting pattern Frequency and usual reasons of dental visits (3 alternatives) Type of practice (3 alternatives: private, governmental, both) Changes and reasons in dental visiting frequency during past 5 months	No cases of question/answer misinterpretation		
Self-reported aspects of dental health and dental appearance Status of dental health and appearance (response alternatives according to Likert scale) Importance of dental health and appearance (response alternatives according to Likert scale) Occurrence of dental symptoms during past 6 months (12 alternatives – multiple answers if needed) Dental discomfort cases during past 12 months (9 alternatives - multiple answers requested if needed)	4 cases: misinterpretation of answer alternatives in Likert scale. 12 cases: missing answer for a question about dental discomfort, 3 cases: new alternative added 6 cases: misinterpretation of completed dental treatment		
Completed dental treatment (5 alternatives) Self-reported dental care attitude and knowledge Frequency of tooth brushing (4 alternatives) Inter-dental space cleaning modes (4 alternatives) Frequency of interdental space cleaning (4 alternatives) Concern level of bleeding gums (6 alternatives) Statements related to oral health knowledge (response alternatives according to Likert scale)	3 cases: misinterpretation of answer alternatives in Likert scale.		
Dental care satisfaction statements professional competence of the dentist (11 statements), personality of the dentist (13 statements), organization of the dental surgery (15 statements)	10 cases: misinterpretation of answer alternatives in Likert scale.		

ŠCIENTIFIC ARTICLES Ž. Sakalauskienė et al.

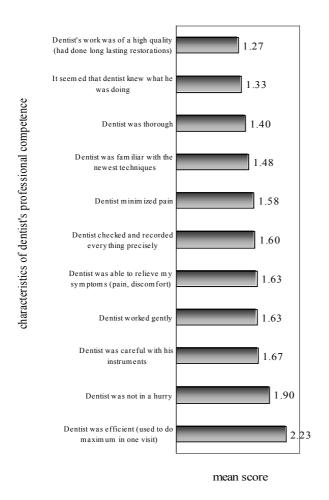


Fig. 1. Evaluation of statements related to professional competence of the dentist

<u>The questionnaire</u> comprised two parts. First part included a total of 47 questions:

- demographic data,
- questions related to the last visit to the dentist
- experience of previous attendance seeking dental treatment,
- self-reported dental health and appearance, symptoms and dental discomfort during past 12 months,
- dental health attitudes and dental health knowledge.

Second part of the questionnaire included dental care satisfaction statements in 3 dimensions:

- professional competence of the dentist (11 statements),
 - personality of the dentist (13 statements),
 - organization of the dental surgery (15 statements).

Statement choices to define dental care satisfaction were selected from previously used instruments for similar studies in other countries (5, 7, 9, 10, 12, 19).

Statistical analysis: the computer program SPSS (Statistical Package for Social Science, version 10.1) was used for the data analysis. The methods applied were the ² (Pearson) test, independent samples t (Student) test, Fisher test, non parametric Mann-Whitney ("U") test. Correlation analysis was performed Pearson and Spearman correlation coefficients. Responses to the questions related to dental care satisfaction were available within the categories of a

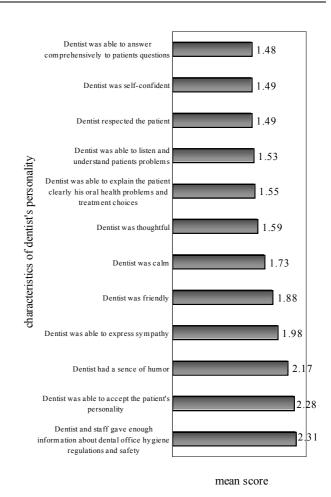


Fig. 2. Evaluation of statements related to characteristics of dentist's personality

modified Likert scale, displayed according to the relative weight of importance (1 – entirely important/very good; 2 – important/good; 3 – unimportant/bad; 4 – entirely unimportant/very bad). A mean score for every statement was calculated. The values below the mean were considered as relevant to be included in the final questionnaire. Normality of scores distribution was tested using Kolmogorov-Smirnov test. Reliability of instruments scale was measured by reliability coefficient, Cronbach's alfa = 0.7. Factor analysis with rotated component matrix was applied for each dental care dimension to measure category loadings. Extraction method was used for principal component analysis. Varimax with Kaiser Normalization method was used for extracting rotated factor loadings.

RESULTS AND DISCUSSION

Description of the responses to the questionnaire is presented in Table 2.

Analysis of the responses to the questionnaire showed that major difficulties in answering questions were related to using the Likert scale alternatives (Table 2).

Certain parts of the questionnaire (particularly, the questions related to description of dental treatment procedures and oral health status) had cases of misunderstanding, and difficulties in selecting an appropriate answer alternative (Table 2).

Ž. Sakalauskienė et al. SCIENTIFIC ARTICLES

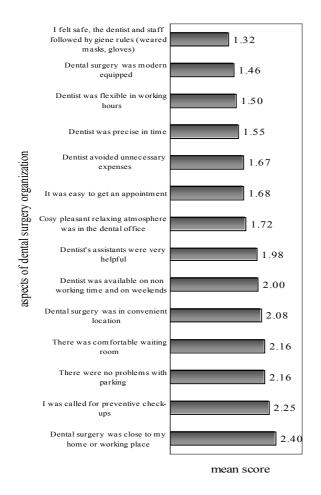


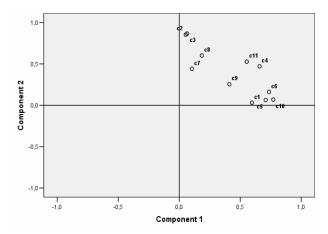
Fig. 3. Evaluation of statements related to organisation of dental surgery

From the analysis of the response results it appears that, apart from simplicity and clarity of the message given in the question, layout of the total questionnaire is important as well. It was useful to group questions by topics so that the respondent was able to understand general sense of the instrument leading him to finish answering completely.

Mean scores of relative importance of characteristics related to dentists' professional competence as reported by the study participants are presented in Figure 1.

Statements evaluated by lower mean scores were considered to be more important for the patient when assessing dentist's professional competence. From the range of different statements describing dentist's professional competence, the study participants indicated quality of dentist's work ('long lasting results', 'dentist is confident in what he is doing', 'dentist is meticulous') as the most important characteristics (Figure 1). Dentist's knowledge of modern techniques as well as ability to minimise pain also seams to be of great importance for the study participants. The least important characteristic of the professional competence, according to the questionnaire results, appeared to be the time efficiency of the dentist, i.e. execution of maximum procedures in one visit.

Mean scores for relative importance of dentists' personality characteristics, as reported by the study participants are presented in Figure 2.



- c1 Dentist was careful during dental examinations
- c2 Dentist was efficient is reducing pain
- c3 Dentist was able to relieve my symptoms (pain, discomfort)
- c4 Dentist was gentle
- c5 Dentist was meticulous
- c6 Dentist was not in a hurry
- c7 Dentist's work was of high quality (long lasting results)
- c8 Dentist was efficient (did a maximum possible during one visit)
- c9 Dentist was confident in what he was doing
- c10 Dentist was familiar with modern techniques
- c11 Dentist was careful with his instruments

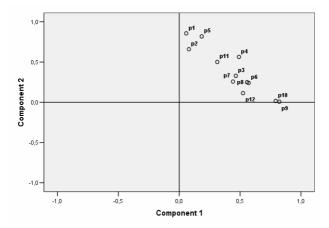
Fig. 4. Rotated factor loadings of statements related to professional competence of a dentist

Analysis of the statements regarding dentists' personality showed that such characteristics as ability to comprehensively answer patient's questions had the lowest mean score of Likert scale, thus appeared to be the most important characteristics for the study participants. Dentist's self-confidence as well as respect and attention showed for the patient were also significantly valued by the study participants. As appears from the results of this study, dental patients don't require detailed information about hygiene regulations and safety from their dentist and dental staff.

Mean scores of relative importance of different aspects related to dental surgery organization as reported by the study participants are presented in Figure 3.

The most important aspect of dental surgery organization as reported by the study participants was evidence that the dentist and his staff follow common hygiene requirements, i.e. wear protective masks, gloves, and use clean instruments (Figure 3). Other important statements related to organization of dental office were the modern equipment use, flexible working hours and dentists' punctuality in time. Treatment expenses as well as atmosphere of the dental office were highly scored by the study participants as well. Location of the dental office and parking possibility were estimated of lower importance (Figure 3). Surprisingly low importance expressed by study participants was dentists' recall for the preventive check-up.

ŠCIENTIFIC ARTICLES Ž. Sakalauskienė et al



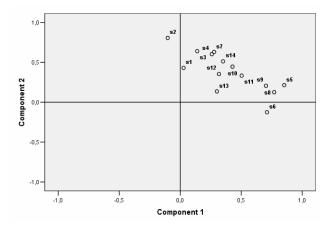
- p1 Dentist was friendly
- p2 Dentist was calm
- p3 Dentist was thoughtful
- p4 Dentist was able to express sympathy
- p5 Dentist had a sense of humour
- p6 Dentist was self-confident
- p7 Dentist respected the patient
- p8 Dentist was able to listen and understand patients problems
- p9 Dentist was able to answer comprehensively to patients questions
- p10 Dentist was able to explain the patient clearly his oral health problems and treatment choices
- p11 Dentist was able to accept the patient's personality
- p12 Dentist and staff gave enough information about dental office hygiene regulations and safety

Fig. 5. Rotated factor loadings of statements related to characteristics of dentist' personality

Factor analysis with rotated component matrix was applied for each dimension of dental care satisfaction. Factor loadings for every category are presented in Figure 4 (professional competence), Figure 5 (personality characteristics), Figure 6 (organization of dental surgery).

After evaluation of principal component analysis in rotated matrix as well as of distribution of the mean scores of dental care satisfaction characteristics it was decided to include no more than 8 questions in each dimension to the final version of questionnaire. In case of equal loadings of several statements in the factor analysis, the statement with lower mean score (higher value of importance) was decided to include into final version of questionnaire.

Testing of self-administered questionnaire in order to identify construction defects is highly advisable part of its' development. However, in practice it is often done haphazardly if at all, and there are no generally accepted requirements for pre-testing (8). The self-administered questionnaire requires careful construction, for it alone comes under the respondent's complete control. Size, shape, weight, colour, paper quality, cover design, question order, and layout are important features as well. A matter of concern is overall effect, in particular motivational appeal. Questionnaire should be well organized and easy to complete, each part should be engineered to fit with every other part. Dillman



- s1 Dental surgery was modern equipped
- s2 There was comfortable waiting room
- s3 Dentist was precise in time
- s4 I was called for preventive check-ups
- s5 It was easy to get an appointment
- s6 Dentist was flexible in working hours
- s7 Dentist's assistants were very helpful
- s8 Dentist was available on non working time and on weekends
- s9 Dental surgery was in convenient location
- s10 There were no problems with parking
- s11 Dental surgery was close to my home or working place
- s12 Dentist avoided unnecessary expenses
- s13 I felt safe, the dentist and staff followed hygiene rules (weared masks, gloves, instruments looked clean)
- s14 Cosy pleasant relaxing atmosphere was in the dental office

Fig. 6. Rotated factor loadings of statements related to aspects of dental surgery organisation

D. A. offered questionnaire testing method which is based several questions which should be evaluated (8). Findings after testing should be evaluated carefully and taken into consideration then developing final version of the questionnaire.

CONCLUSIONS

The use of dental professional terminology in self-administered questionnaire survey should be tested before applying to the study population in order to make sure that it is understood properly by respondents. This phenomenon should be taken into consideration during communication between the dentist and the patient as well.

Very explicit instructions should be given for respondents for every part of a questionnaire.

The final instrument for measuring dental care satisfaction should be formed on the basis of statistical evaluation of relative importance and comparative load of different question/statements to be included in the questionnaire.

ACKNOWLODGEMENTS

We greatly appreciate consultancy of prof. H. Murtomaa and doc. M. Vehkalahti from Institute of Dentistry, University of Helsinki, Finland.

Ž. Sakalauskienė et al. SCIENTIFIC ARTICLES

REFERENCES

- 1. Abrams RA, Ayers C S, Vogt-Petterson M. Quality assessment of dental restorations: a comparison by dentists and patients. Com-
- munity Dent Oral Epidemiol 1986; 14; 317-319.

 Aleksejuniene J, Eriksen HM, Holst D. Variation in caries and treatment experience in 35-44-year-old Lithuanians. Community Dent Oral Epidemiol 2000; 28(5); 356-64.

 Aleksejuniene J, Holst D, Eriksen HM. Patterns of dental caries
- and treatment experience elderly Lithuanians. Gerontology 2000; 17(2); 77-86.
- Al-Mudaf BA, Moussa MA, Al-Terky MA, Al-Dakhil GD, El-Farargy AE, Al-Ouzairi SS. Patient satisfaction with three dental speciality
- services: a centre-based study. Med Princ Pract 2003; 12(1): 39-43. Corah NL, O'Shea RM, Pace LF. Development of patient measure of satisfaction with the dentist: the dental visit Satisfaction Scale. J Behav Med 1984; 7: 367-73.
- Crall JJ, Morris AL. Relationships among structure, process, and outcomes scores from evaluations of 300 general dental prac-
- tices. J Dent Educ 1988; 52: 643-6.
 Davies AR, Ware JE, Jr. Development of a dental Satisfaction Questionnaire for the Health Insurance Experiment. Santa Monica:1982
- Dillman DA. Mail and telephone surveys. The total design method. New York: John Wiley & Sons; 1978.
- Golletz D, Milgrom P, Mancl L. Dental care satisfaction: the reliability and validity of the DSQ in low-income population. J Public Health Dent 1995; 55; 210-7.
 Hakeberg M, Heidari E, Norinder M, Berggren U. A Swedish version of the Dental Visit Satisfaction Scale. Acta Odontol Scand. 2000; 58(1):19-24.
 Hoth MW Gilbert CH. Shelton BL Dynaga BB Baletingskip of
- 11. Heft MW, Gilbert GH, Shelton BJ, Duncan RP. Relationship of dental status, socio-demographic status, and oral symptoms to perceived need for dental care. Community Dent Oral Epidemiol. 2003; 31(5): 351-60.

- 12. Kelly M, Steele J, Nuttall N, Bradnock G, Morris J, Nunn J, et al. Adult Dental Health Survey. Oral Health in the United Kingdom 1998. London; The Stationery Office.
- 13. Karydis A, Komboli-Kodovazeniti M, Hatzigeorgiou D, Panis V. Expectations and perceptions of Greek patients regarding the quality of dental health care. Int J Qral Health Care 2001; 13(5): 409-16.
- 14. Kolslowsk M, Bailit. H, Valluzo P. Satisfaction of patient and provider: evaluation by questionnaire. J Public Health Dent 1975; 34; 188-94.
- 15. Kress G C, Ferraro E, Stiff R. Patients' evaluation of the outpatient services in a school of dental medicine. J Public Health Dent 1972; 33(2); 104 –19.
- 16. Kress G, Shulman JD. Consumer satisfaction with care: where have we been, where are we going? J Am Coll Dent 1997; 64(1):
- 17. Lunde IM. Patient's perceptions a shift in medical perspective. Scand J Prim Health Care 1993; 11: 98 104
- 18. Mascarenhas AK. Patient satisfaction with the comprehensive care model of dental care delivery. J Dent Educ 2001; 65 (11): 1266-71.
- 19. Murtomaa H, Masalin K. Public image of dentists and dental visits in Finland. Community Dent Oral Epidemiol 1982; 10; 133-5
- 20. Petersen PE, Aleksejuniene J, Christensen LB, Eriksen H, Kalo I.
- Oral health behaviour and attitudes of adults in Lithuania. Acta Odont Scand 2000; 58(6): 243 8.

 21. Schouten BC, Hoogstraten J, Eijkman MA. Patient participation during dental consultations: the influence of patients' characteristics and dentists' behavior. Community Dent Oral Epidemiol 2003;31(5): 368-77.
- Skudutyte R, Aleksejuniene J, Eriksen HM. Dental caries in adult Lithuanians. Acta Odont Scand 2000; 58(4): 143-7.

Received: 28 05 2005 Accepted for publishing: 20 08 2005